



Place the following words in alphabetical order:

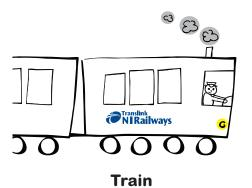
Write the answers in the spaces provided.

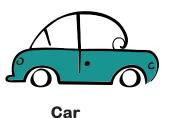




Walk







1._____

2.

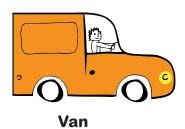
3.

4.

5.

6.











Match the rhyming words by drawing a line to connect them from dot to dot.



Ticket •



Rain



Seat •



• Cricket



Track •



Seal



Train •



Crack



Wheel •



Feet







Match the correct job to each passenger. Write your answer in the spaces provided.

Mechanic

Teacher


Artist

Baker

Fireman

Businessman

Doctor



1.	5.
2.	6.
3.	7.
4.	







Look at the questions below and circle the correct answer from the lists provided.

Where can you safely climb aboard a bus?

traffic lights / zebra crossing / bus stop / car park

Who can you buy your train ticket from?

butcher / teacher / train conductor / doctor / bus driver

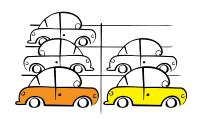
 What is important to wear while cycling to keep you safe?

helmet / apron / goggles / gloves / shorts

 Where can you find out what time the train or bus arrives at?

cinema / comic book / timetable / newspaper / bank











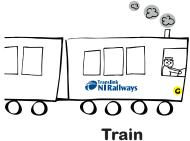








Circle all the things that you might see at the train station?



Swimming pool



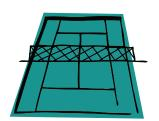
Timetables



Waiting area



Café



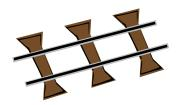
Tennis court



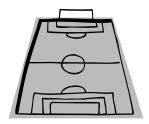
Newsagents



Toilets



Railway track



Football pitch







Sarah and her mum are going to travel by bus. They go to the bus station ticket desk to buy their tickets for the journey.

- 1. Write what you think Sarah's mum would ask the ticket seller in the speech bubble.
- 2. Write what you think the ticket seller would say to Sarah's mum.

Consider

- Where Sarah wants to travel to?
- What time Sarah wants to travel at?
- How many people are travelling?
- Are the people travelling adults, children or both?
- How much might a bus ticket cost?
- Will Sarah and her mum make just one single journey or a return journey?








Look at the 2 pictures of the train ticket conductor. He checks and sells tickets to passengers onboard the train.

Can you spot any differences between the 2 pictures?

List the differences you spot.






1	•••••	•••••	•••••	•••••	•••••	•••••	•••••	•••••	••••	• ••
2	•••••	•••••	•••••	•••••		••••	•••••	•••••	••••	• ••
3	•••••	•••••	••••	•••••	••••	••••	••••	••••	• • • • •	• ••
4	•••••	•••••	•••••	••••	••••	•••••	•••••	•••••	••••	• ••
5. <u>.</u> .	•••••	•••••	•••••	•••••		•••••	•••••	•••••	• • • • •	• ••
6.										







KS1 Maths



Central Station Timetable

Destination	Bangor	Lisburn	Larne	Portadown	Newry
Train A Departure Time	2.30pm	3.00pm	4.00pm	4.30pm	5.30pm
Train B Departure Time	3.00pm	3.30pm	4.30pm	5.30pm	6.00pm

•	Look at the station clock. What time is it?	
•	Look at the station timetable. How long will passengers need to wait before Train B will travel to Lisburn?	
•	How long will passengers need to wait for Train A to Larne?	
•	What is the latest departure time to travel to Portadown?	
•	If passengers miss the 2.30pm departure to Bangor how long will they have to wait before the next train to Bangor leaves?	Translink
		Eco-Schools Travel Challenge